

### Ginner User Manual

JANUARY 2025

Implemented by ELEVATE Ltd.



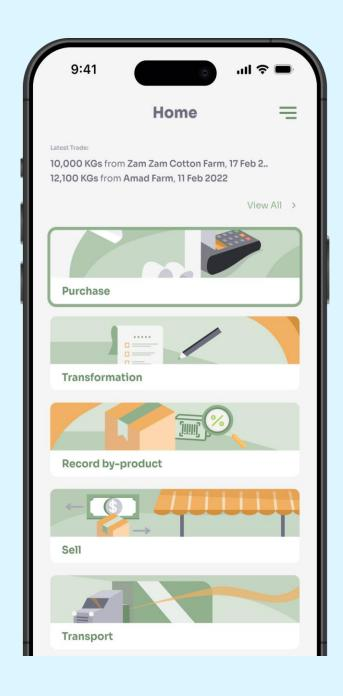
Funded by the Bureau of International Labor Affairs, USDOL IL358082075K



#### **Table of contents**

- + Introduction to the platform
- + Creating your account
- + Onboarding
- + Home Screen
- + Product activities

- + View History
- + Side Menu Edit Profile, Manage Business
  Partners, Improvement Plans
- Forgot Password





# Introduction to the platform

+ Application can be accessed from the below URL https://globaltrace.uat.dgnx.io/

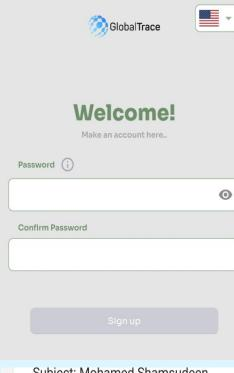
+ Mobile application can be downloaded from Google Play Store and the App Store

#### **AppStore Download:**

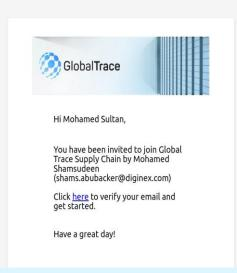
[AppStore Link]

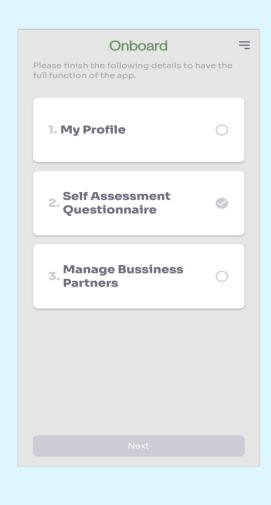
#### **Play Store Download:**

[Play Store Link]



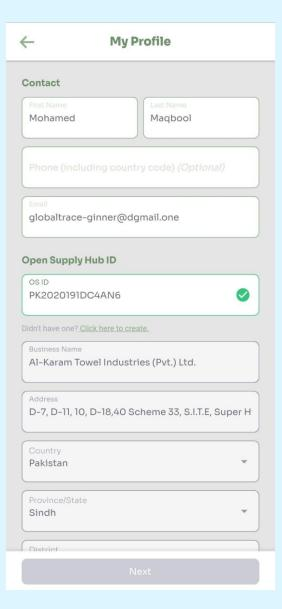
Subject: Mohamed Shamsudeen invite you to join Global Trace Supply Chain

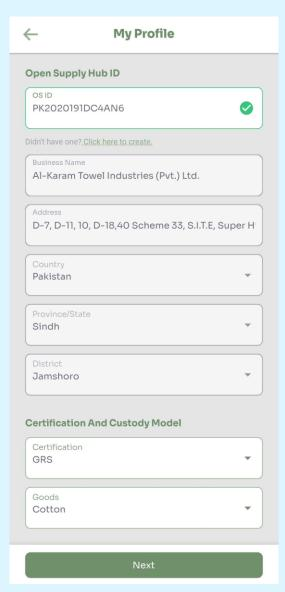




### **Creating your Account**

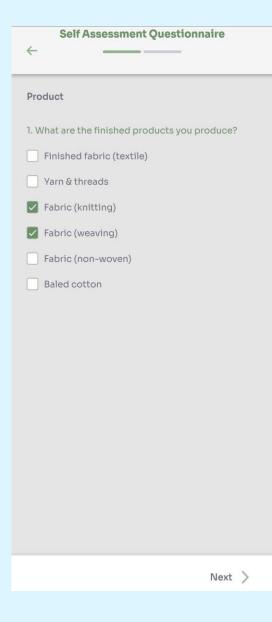
- +On receipt of the invitation from GT, please click the link
- + Setup password
- + Follow the guidelines on how to create a strong password
- +On successful sign-up, you will begin process of onboarding
  - Complete Profile
  - Self Assessment Questionnaire
  - Manage Business Partners
- + Each process must be complete to access GT functionality

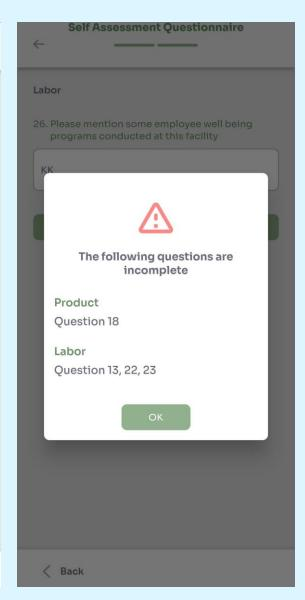




#### **Onboarding: My Profile**

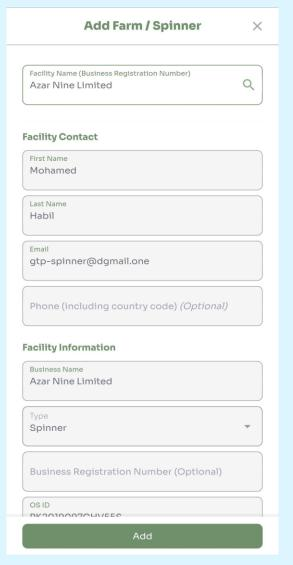
- + First/Last Name auto-populated from the GT's invitation request, but can be updated
- + OSH ID unique identifier assigned by the Open Supply Hub
  - Add existing OSH ID, or register for a new ID
- + Certification Select your cotton certification
- + Goods Select goods that your facility produces
- + Chain of Custody Product Segregation

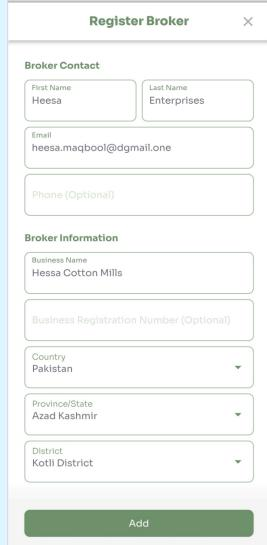




# Onboarding: Self Assessment Questionnaire

- + Complete Self Assessment Questionnaire (SAQ)
  - Product Information
  - Labor risk Information
- + Save draft and continue later
- + On submission, automatic validation that each step is complete

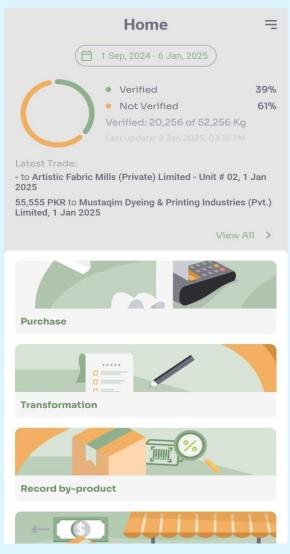




# Onboarding: Add Business Partners

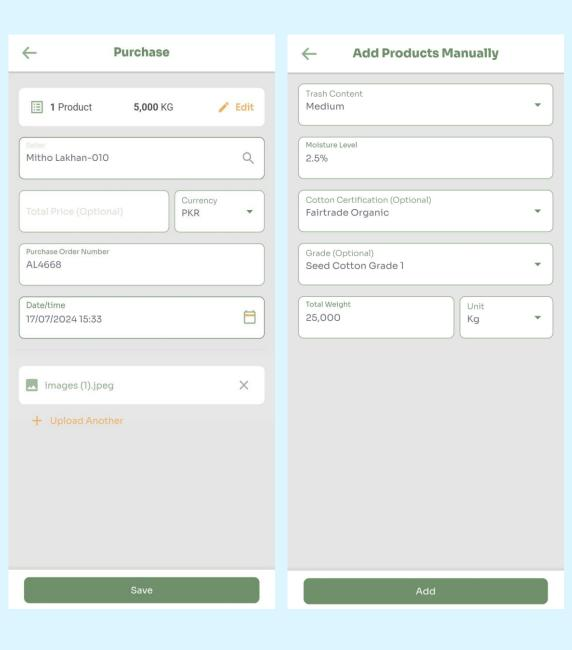
- + Business partner can be added in 2 ways creating new or choosing existing from database
- + Search for business partners already registered on system
- + Add new business partner (spinner) to invite to the platform
- + Add new broker, by providing basic information





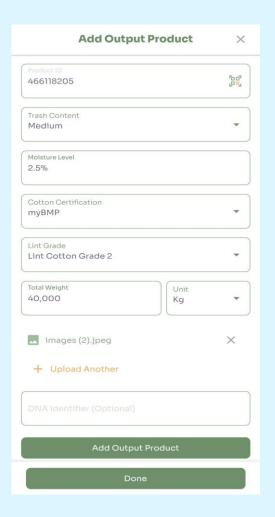
#### **Home Screen**

- + Tool tips for self help on first login
- Displays all functions that ginner can perform
- + For mass balance, verified / not verified ratio displayed
- + Latest Trade shows most recent purchase / sale transactions
- View All for an overview of all transactions logged by ginner



## Product Activities - Purchase

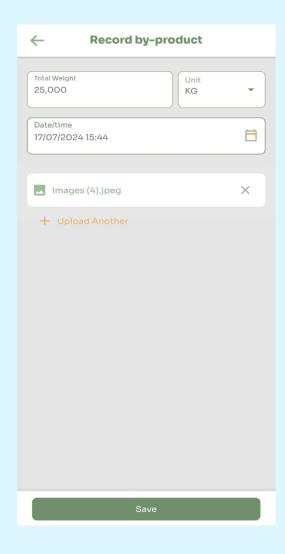
- Record purchase of seed cotton from business partner
  - + Trash, moisture content
  - + Purchase Order number (or receipt) and attachment
  - + Date / time of purchase
  - + Optional: Certification, Grade, Price are optional fields
- + Attachment can be uploaded from device or you can take a photo using the camera app
  - + Evidence of purchase





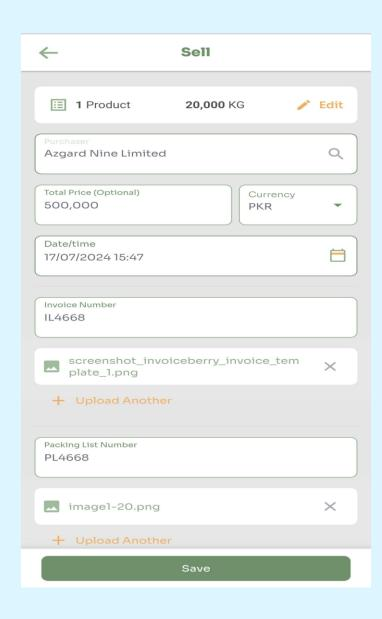
## **Product Activities - Transformation**

- + Assign product ID to output product(lint cotton) by scanning the administrator provided QR code
  - + Trash, moisture content
  - + Cotton certification, Lint grade
  - + Optional: DNA Identifier
- + Attachment can be uploaded from device or you can take a photo using the camera app
  - + Evidence of product transformation



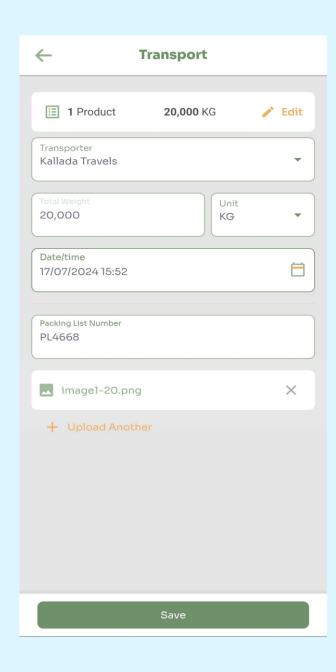
### Product Activities – Byproduct

- Record weight of by-product generated during transformation
- + Date of creation of by-product
- + Attachment can be uploaded from device or you can take a photo using the camera app
  - + Evidence of creation of by-product



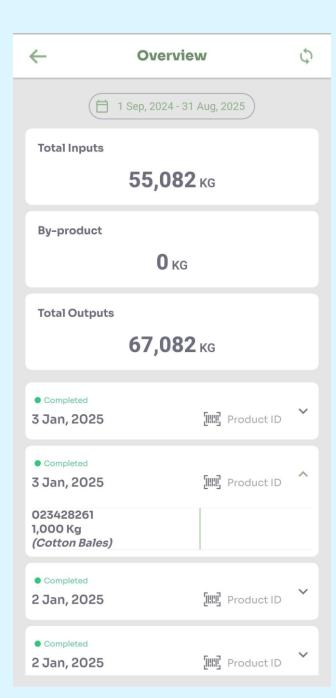
#### **Product Activities - Sale**

- Record sale of output product(pressed lots) to business partner(Spinner)
  - Date / time of sale
  - Invoice number and attachment
  - Packing List number and attachment
  - Optional: Price
- + Attachment can be uploaded from device or you can take a photo using the camera app
  - + Evidence of product sale



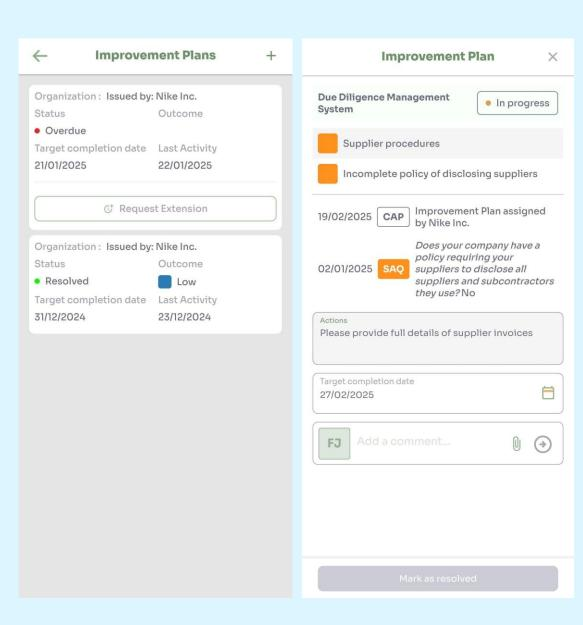
# Product Activities - Transport

- Record transportation of sold products to business partner
  - Transporter: Firm transporting the lot
  - Total weight
  - Date / time of shipment
  - Packing List number and attachment
- + Attachment can be uploaded from device or you can take a photo using the camera app
  - + Evidence of product transportation



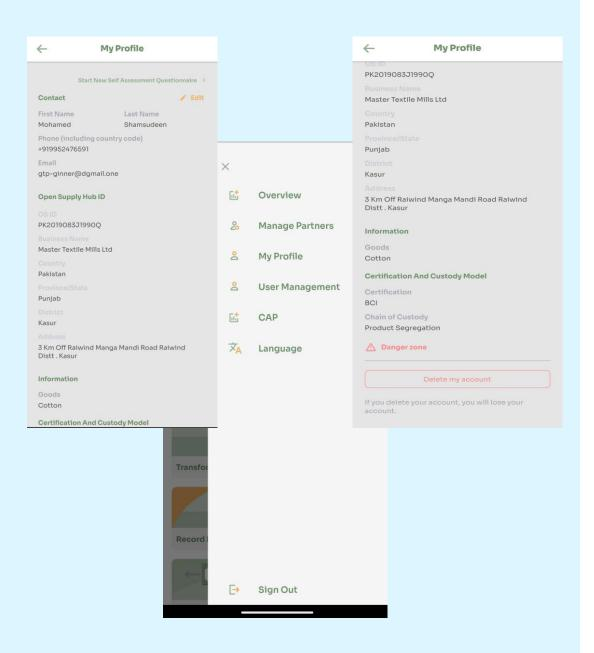
### **View History**

- + History of all operations performed by ginner
- + Display total quantity of input products purchased from business partners and output products sold to business partners; total quantity of by-products recorded during transformation
- + When transactions are performed offline, status displayed here
  - Completed, pending, failed
  - To retry all pending, select refresh button
- Click on individual record to view or download attachments



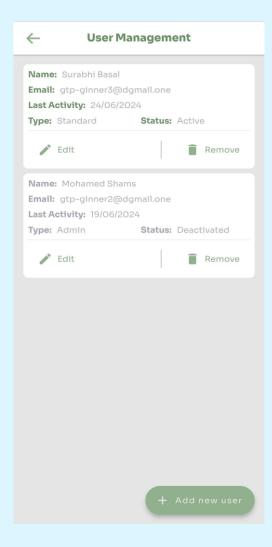
### Side menu – Improvement Plans

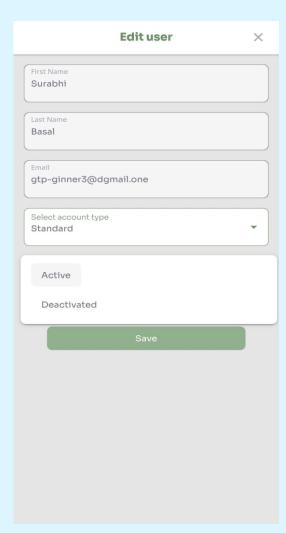
- View all IP records with their status and target completion date
- + Click on IP record to view detailed information on actions, comments and target completion date
- + After the IP resolution, new risk level is assigned



### Side Menu: Edit Profile, Manage Partners, Delete own account

- + Enables ginner to edit details set during onboarding
- + User can delete their own account: if the account is deleted, all data will be lost



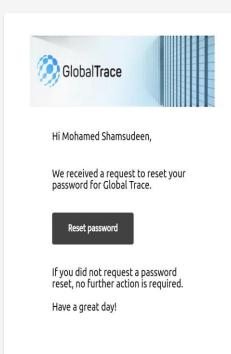


# Side Menu: User Management

+ Organization admin can invite multiple users as Standard/Admin

+ Can deactivate and delete users

#### Subject: Resetting your password for Global Trace





#### **Forgot Password**

- + If you forget your password, use 'Forgot Password' link on login page
- + Email sent to registered address
- + Click on link in email to reset your password

Funding is provided by the United States (U.S.) Department of Labor (DOL) under cooperative agreement number IL-35808-20-75-K. One hundred percent of the total costs of the project or program is financed with USG federal funds, for a total of \$4 million dollars.

This material does not necessarily reflect the views or policies of the United States Department of Labor, nor does mention of trade names, commercial products, or organizations imply endorsement by the United States Government.





### **Ginner User Manual**

THANK YOU

Implemented by ELEVATE Ltd.



Funded by the Bureau of International Labor Affairs, USDOL IL358082075K